Order form – SCREEN

Surface-mounting

Basic system

Fart Produkt Ltd. Limited partnership, Towarowa street 3, 87-100 Toruń
tel. +48 56 623 55 77, fax. +48 56 649 57 23, export@fartprodukt.pl, www.fartprodukt.pl

TYPE OF CASSETTE MONTAGE *

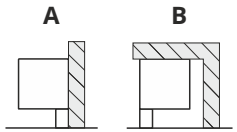

TYPE OF SIDE GUIDE MONTAGE ***

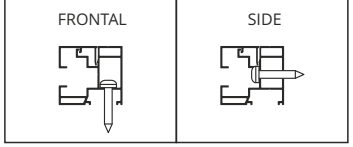

DRIVE MONTAGE SIDE **

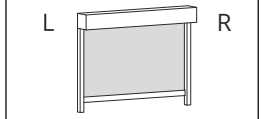

OUTPUT OF DRIVE CABLE *****

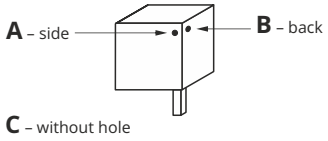

Ordinal	Cassette 90° 85 [mm]	Cassette 90° 100 [mm]	Cassette 90° 120 [mm]	Type of cassette montage * A	Type of cassette montage * B	Guidance: ZIP guidance	Guidance: Bottom beam in side guides	Total width [mm]	Total height [mm]	Quantity [pcs.]	Construction colour: 01 silver RAL 9006	Construction colour: 09B brown 8014*	Construction colour: 22B ultra white 9016*	Construction colour: 23B anthracite gray 7016*	Construction colour: varnishing RAL (extra charge)	Fabrics: Colour of fabric	Fabrics: Back ******	Type of side guide montage *** Frontal	Type of side guide montage *** Side	Motor	Drive montage side (from within) ** L	Drive montage side (from within) ** R	Output of drive cable ***** A	Output of drive cable ***** B	Output of drive cable ***** C

CAUTION. In some of the screen fabrics, the front and back side of the fabric differ in appearance and light transmission properties. In the pattern, these fabrics are presented by 2 samples: "front" and "back". As a standard, the "front" of the fabric is on the outside of the building and the "back" is by the room side.

If you want to "invert" the sides, please select the "back" option. ******

COMMENTS / DRAWINGS FROM WITHIN

Order no	Transport
Order date	Lead time

Stamp and signature of commissioning party

DIMENSIONING

By installation in a recess, the measurement should be taken in 3 places and the **smallest value** should be specified in the order.
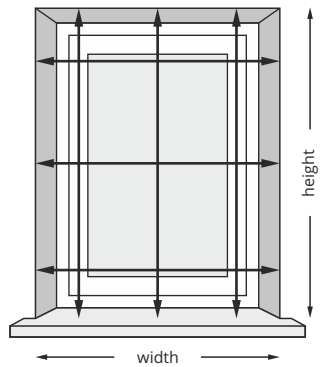
Allowing for a slight mounting clearance should be taken into account.